

Range: **EMERGENCY AGM**

Type name: TBE12-5

Barcode: **8436594880728**







PE	RFORMANCES*	CONFIGURATION				
Voltage:	12 V	Size:	90x70x101 mm			
Capacity:	5,4 Ah (20h)	Polarity:	1			
Cap. 5/10/100h:	4,5/5/5,9 Ah	Terminal:	F1 (faston)			
Energy at 100h:	0,07 kWh	Holddown:	-			
Cycles at 50%:	500	Ventilation	Valve regulated (VRLA)			
Max. current:	81 A (5seg)	Maintenance:	Not required (MF)			
Int. Resistance:	30 mΩ					
Self-Discharge:	15 months					
	(from the date of production, at 25°C)					

^{*}According to standards IEC 60254/60896

INTER	RNAL CONSTRUCTION	COMPONENTS				
Technology:	Manufacturer-sealed AGM	Container:	ABS/black			
		Lid:	ABS/black			
Alloy:	Calcium	Plugs:	Termal sealing, ABS/black			
Separator:	AGM (glass mat)	Handles:	-			
Total Weight:	1,7 kg					
Origin:	Asia					

RECOMMENDATIONS						
Storage:	Check voltage every 8 months.					
Recharge:	Use automatic chargers with constant voltage and AGM setup.					
Installation:	Use the apropriate cable section and length. Keep connections tight.					

CEMA Baterías is the exclusive importer for Europe of DECK Battery products



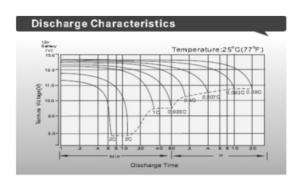


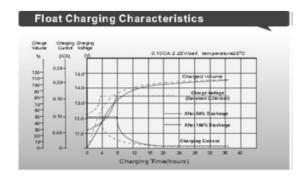
TABLES & CHARTS

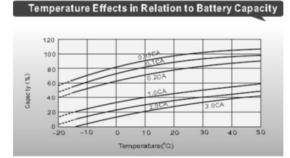
EMERGENCY AGM

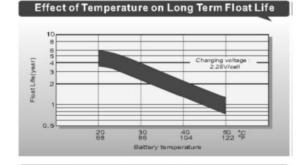
TBE12-5

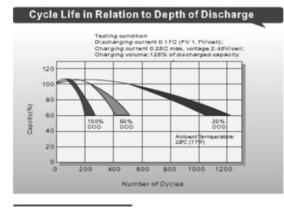
			TBE	E12-5 0	Consta	nt Cur	rent Di	ischar	ge (Am	peres)	at 25	°C			
F.V/Time	5m in	10min	15min	20min	30m in	45min	1h	2h	3h	4h	5h	6h	8h	10h	20h
1.85V/cell	10.4	7.23	5.96	5.17	4.15	3.19	2.61	1.59	1.21	0.998	0.847	0.734	0.583	0.485	0.267
1.80V/cell	12.7	8.62	6.91	5.85	4.59	3.48	2.81	1.69	1.28	1.05	0.883	0.766	0.605	0.502	0.270
1.75V/cell	15.1	9.75	7.62	6.37	4.90	3.69	2.95	1.77	1.32	1.08	0.907	0.785	0.621	0.512	0.273
1.70V/cell	17.1	10.8	8.25	6.84	5.15	3.84	3.08	1.84	1.36	1.11	0.930	0.804	0.630	0.521	0.278
1.65V/cell	18.9	11.6	8.73	7.18	5.37	3.99	3.21	1.89	1.40	1.13	0.950	0.819	0.641	0.528	0.281
1.60V/cell	19.8	12.1	9.09	7.40	5.52	4.08	3.28	1.95	1.43	1.16	0.970	0.835	0.654	0.537	0.283
TBE12-5 Constant Power Discharge (Watts/cell) at 25 °C															
F.V/Time	5m in	10min	15min	20min	30m in	45min	1h	2h	3h	4h	5h	6h	8h	10h	20h
1.85V/cell	19.6	13.8	11.5	10.0	8.09	6.25	5.14	3.15	2.41	1.99	1.69	1.47	1.17	0.978	0.540
1.80V/cell	23.8	16.3	13.2	11.2	8.89	6.77	5.50	3.33	2.52	2.08	1.76	1.53	1.21	1.01	0.543
1.75V/cell	27.8	18.2	14.4	12.1	9.43	7.16	5.76	3.46	2.59	2.13	1.79	1.55	1.23	1.02	0.544
1.70V/cell	31.2	19.9	15.4	12.9	9.84	7.39	5.97	3.58	2.67	2.17	1.83	1.58	1.25	1.03	0.551
1.65V/cell	33.9	21.1	16.1	13.5	10.2	7.63	6.17	3.66	2.72	2.21	1.86	1.61	1.26	1.04	0.556
1.60V/cell	35.1	21.7	16.6	13.7	10.3	7.72	6.26	3.75	2.77	2.25	1.89	1.63	1.28	1.05	0.556

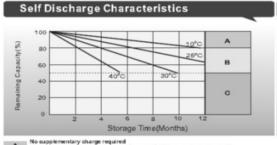












No supplementary charge required (Carry out supplementary charge before use if 100% capacity is required.)

3.Charged for 8~10hours at limited current 0.05GA.

Supplementary charge may often fail to recover the capacit